Denison University Denison Digital Commons

Denison Faculty Publications

2020

A checklist of the amphibians and reptiles of Sinaloa, Mexico with a conservation status summary and comparisons with neighboring states

Geoffrey R. Smith Denison University

Julio A. Lemos-Espinal

Follow this and additional works at: https://digitalcommons.denison.edu/facultypubs

Part of the Biology Commons

Recommended Citation

Lemos-Espinal, J. A., & Smith, G. R. (2020). A checklist of the amphibians and reptiles of Sinaloa, Mexico with a conservation status summary and comparisons with neighboring states. ZooKeys, 931, 85.

This Article is brought to you for free and open access by Denison Digital Commons. It has been accepted for inclusion in Denison Faculty Publications by an authorized administrator of Denison Digital Commons.

CHECKLIST



A checklist of the amphibians and reptiles of Sinaloa, Mexico with a conservation status summary and comparisons with neighboring states

Julio A. Lemos-Espinal¹, Geoffrey R. Smith²

I Laboratorio de Ecología-UBIPRO, FES Iztacala UNAM, Avenida los Barrios 1, Los Reyes Iztacala, Tlalnepantla,edo. de Mexico, 54090, Mexico 2 Department of Biology, Denison University, Granville, Obio 43023, USA

Corresponding author: Julio A. Lemos-Espinal (lemos@unam.mx)

Academic editor: A. Herrel Received 7 February 2020 Accepted 6 March 2020 Published 30 April 2020
http://zoobank.org/434622AE-EDFF-4CD8-A722-6EA54166A46C

Citation: Lemos-Espinal JA, Smith GR (2020) A checklist of the amphibians and reptiles of Sinaloa, Mexico with a conservation status summary and comparisons with neighboring states. ZooKeys 931: 85–114. https://doi.org/10.3897/zooKeys.931.50922

Abstract

Sinaloa possesses a rich biota with unique characteristics due to its proximity to the northern deserts, the tropical lowlands of the south, and the temperate environments of the western slopes of the Sierra Madre Occidental in Mexico. However, threats to its environment makes understanding the biological diversity of Sinaloa crucial. A checklist of the amphibians and reptiles has been generated, and the conservation status of Sinaloa's herpetofauna summarized with the aim of understanding the potential conservation or management needs. Sinaloa has 159 species of amphibians and reptiles, including 39 species of amphibians and 120 species of reptiles. The herpetofauna of Sinaloa has relatively few species of conservation concern at a global and national scale (IUCN and SEMARNAT lists), but Environmental Vulnerability Scores suggest that there might be greater conservation concerns for the Sinaloa herpetofauna. Families of particular conservation concern include Craugastoridae, Eleutherodactylidae, Ambystomatidae, Crocodylidae, Dactyloidae, Eublepharidae, Helodermatidae, Iguanidae, Phrynosomatidae, Phyllodactylidae, Colubridae, Natricidae, Viperidae, Cheloniidae, and Dermochelyidae.

Keywords

checklist, crocodilians, frogs, herpetofauna, lizards, salamanders, snakes, turtles

Introduction

The geographic position of Sinaloa (Fig. 1) results in a rich biota with unique characteristics which is composed of a mixture of species from the northern deserts, the tropical lowlands of the south, and the temperate environments of the western slopes of the Sierra Madre Occidental (see Bezy et al. 2017 for herpetofauna). Unfortunately, Sinaloa's biological diversity is currently at risk. The growing human population of Sinaloa, which demands more and more resources, has created a large number of open landfills and increased air and water pollution from the use of unsustainable practices without any regard for and enforcement of environmental legislation (Beltrán 2017). Deforestation in Sinaloa has been particularly devastating as more than 50% of its surface area has been cleared to create cultivated areas, so that natural vegetation is now limited to isolated areas with limited access (INEGI 2017). Mangrove wetlands in Sinaloa are also being lost due to human activities (Manzano-Sarabia et al. 2018). In addition, there are numerous, more specific, threats to the herpetofauna of Sinaloa. These threats include the potential spread of emerging diseases of amphibians and reptiles (Mejia-Radillo et al. 2019; Saucedo et al. 2019), lowering or disruption of freshwater aquifers due to agricultural or residential use (Quinones et al. 1999; Torres-Sombra et al. 2013), heavy metal pollution from mining activities (Muñoz Sevilla et al. 2017), loss of natural land cover due to agricultural expansion (Ruíz-Luna and Berlanga-Robles 1999). This environmental degradation and increasing environmental threats make understanding the biological diversity of Sinaloa crucial. To that end, we contribute to the knowledge of the herpetofauna of Sinaloa by placing a checklist of the amphibians and reptiles in an easily accessible place. A previous checklist by Hardy and McDiarmid (1969) reported 131 species: 32 anurans, 33 lizards, 55 snakes, and ten turtles, and pointed out that the list might increase if access to the eastern mountains was improved. However, in recent years, there has been a paucity of studies on the herpetofauna of Sinaloa, in part due to the lack of security that prevails in the eastern part of the state where illegal crops are common, and to the lack of roads allowing access. We hope an updated checklist will provide a starting place for further research on the herpetofauna of Sinaloa. In addition, we summarize the conservation status of Sinaloa's herpetofauna and compare the lists of amphibian and reptile species to those in neighboring states to identify unique aspects of the herpetofauna of Sinaloa, as well as shared species, with the aim of understanding the potential conservation or management needs at the state or regional level.

Physiographic characteristics of the state

The relatively small state of Sinaloa (surface area of 58,328 km²) is located in northwestern Mexico, between 27°2'32" and 22°28'2"N and 105°23'32" and 109°26'52"W (Figs 1, 2; INEGI 2017). Sinaloa is bordered by Sonora to the north, Chihuahua and Durango to the east, Nayarit to the south, and the Gulf of California to the west.



Figure 1. Map of Mexico with the state of Sinaloa shown in red (modified from INEGI 2018a).

The topography of Sinaloa can be divided into three large longitudinal strips (INEGI 2017). The first includes the mountain ranges of the Sierra Madre Occidental on the eastern side of the state. In Sinaloa, elevations rarely exceed 2,500 m, with the highest elevations near the border with Chihuahua (Cerro La Bandera: 2,280 m and Cerro Pelón: 2,500 m) and Durango (Cerro Alto: 2,800 m; Cerro Narizón: 2,560 m; and Cordón El Copo Alto: 2,360 m). The second strip is an extensive plain that lies between the foothills of the Sierra Madre Occidental and the Pacific Coast, which is the third strip. In northern Sinaloa the distance between the foothills of the Sierra Madre Occidental and the coast of the Pacific Ocean is greater than in southern Sinaloa, where they can be separated by less than 30 km. Throughout the state, the Pacific coastline is interrupted by large lagoons and mangroves, and although the coastline is straight and low, except for Mazatlán Bay, access to it is difficult due to the presence of these lagoons (Fig. 2; García-Martínez 2008; INEGI 2017).

Sinaloa includes two physiographic provinces: Sierra Madre Occidental and Llanura Costera del Pacífico. The Sierra Madre Occidental covers 59.5% of Sinaloa, covering a little more than the eastern half of the state (Fig. 3; INEGI 2017). The Llanura Costera del Pacífico covers 40.5% of the state, including almost all of the western half of the state (Fig. 3; INEGI 2017).

The elongated shape of Sinaloa along with its topography characterized by a continuous mountain chain in the east running parallel to the coastline, produces a striped distribution of vegetation types in the state (Fig. 4). The flood plains of

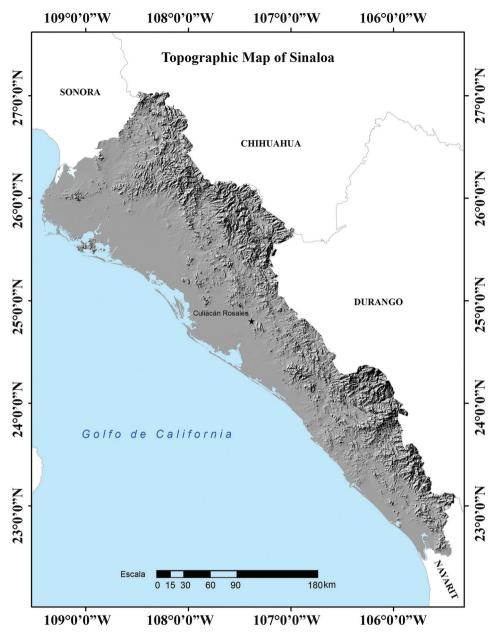


Figure 2. Topographical map of the state of Sinaloa, Mexico (INEGI 2009).

the main Sinaloa rivers and adjacent upland slopes have been cleared and cultivated for many centuries, such that the natural plant associations have been considerably altered, and the actual Sinaloa landscape has large areas with an unnaturally high percentage of commercially worthless trees and shrubs, and commercial crops such

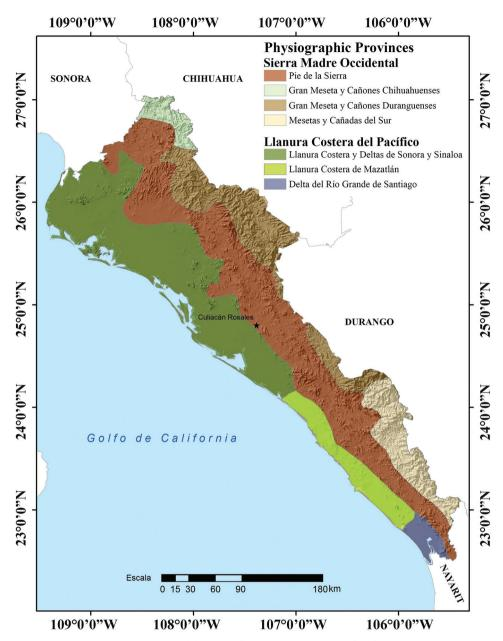


Figure 3. Physiographic provinces of the state of Sinaloa, Mexico (modified from Cervantes-Zamora et al. 1990).

as corn, sorghum, tomatoes, mango, and sugarcane. The natural vegetation has been replaced by large areas of cultivation (Fig. 4), which also house numerous human populations ranging from small ejidos to large cities (Brand 1936; INEGI 2017). The dominant natural vegetation is tropical deciduous forest found along the western

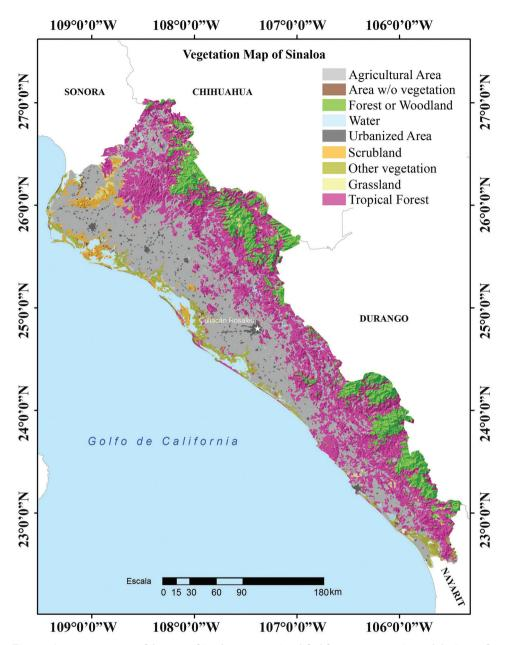


Figure 4. Vegetation map of the state of Sinaloa, Mexico (modified from Dirección General de Geografía – INEGI 2013).

slopes of the Sierra Madre Occidental of Sinaloa. Tropical deciduous forest in southern Sinaloa is separated from the upland oak woodland and pine-oak forest by semideciduous tropical forest, a much more tropical vegetation type (Ruíz-Guerrero et al. 2015). The density of this forest is higher in the southern third of Sinaloa and is more open in the northeastern part of the state. In addition, southern Sinaloa has the huge Marisas Nacionales wetlands that abut semi-deciduous forest (T. Van Devender, pers. comm.). Tree species in the southern third are also taller than those in the northern part of the state. This vegetation type is found from the southern third of the state along the foothills of the Sierra Madre Occidental to the northeastern corner of the state. On the highest mountains of the Sierra Madre Occidental, the vegetation often changes to oak and pine-oak forest along the borders with Durango and Chihuahua (INEGI 2017). The coastal plain of the northern half of Sinaloa shows great uniformity in vegetation, gradually changing as one moves to the south (INEGI 2017). The belt immediately along the coast is more arid than the interior and its vegetation is poorer and more open. The flood plains are largely devoted to vast cultivated fields of sugar, garbanzo, tomatoes, and corn. The natural vegetation is more luxuriant than that of the uplands and includes many tropical plants. The vegetation of the hills, which are scattered over the plain, is commonly very similar to that of the plain. In the lowlands of Sinaloa, the coastal plain type of "thorn forest", a mixture of tropical deciduous forest and thornscrub, predominates in area over the vegetation characterizing the flood plains, the coast, and the hills (Shreve 1937). The vegetation along the coast of Sinaloa north of Mazatlán is a vegetation type that could be considered short tropical deciduous forest (T. Van Devender, pers. comm.). In the northwestern corner of the state near Sonora, the vegetation type is subtropical Mimosaceae-cacti characterized by spiny shrubs and cacti dominated by Mimosaceae and columnar cacti. This vegetation is not distributed uniformly, rather it is arranged in clumps, but with a nearly continuous cover in wetter spots (Brand 1936). In Sonora, thorn scrub is a transitional vegetation type between tropical deciduous forest and the Sonoran Desert to the north and the woodlands and forests of the Sierra Madre Occidental to the east (Martin et al. 1998; Van Devender et al. 2013).

In Sinaloa there is a trend for precipitation to decrease from southern to northern Sinaloa. The dominant climate in Sinaloa is warm semi-warm sub-humid which covers 48.4% of the state and is present from the southern tip of the state to the Port of Mazatlán, and from there in a narrow strip along the foothills of the western slopes of the Sierra Madre Occidental of Sinaloa, along the borders with Durango and Chihuahua. This area is characterized by a mean annual temperature over 18 °C. Precipitation of the driest month is < 40 mm. Small scattered locations in the highest mountains of the extreme southeastern and northeastern parts of Sinaloa are characterized by a temperate sub-humid climate, present in only 2.3% of the state. The climate of these elevated peaks is characterized by an average annual temperature between 12 °C and 18 °C. Rainfall in the driest month is < 40 mm; the maximum rainfall occurs in summer. A narrow strip that runs parallel to the foothills of the Sierra Madre Occidental, covering 21.3% of the state surface area, from just north of the Port of Mazatlán to the border with Sonora in northern Sinaloa is characterized by a semiarid climate with a mean annual temperature > 22 °C. Parallel to this strip and next to the coastline the climate is arid, with an average annual temperature > 22 °C. The extreme northwestern corner of the state, from the border with Sonora to just south of the Port of

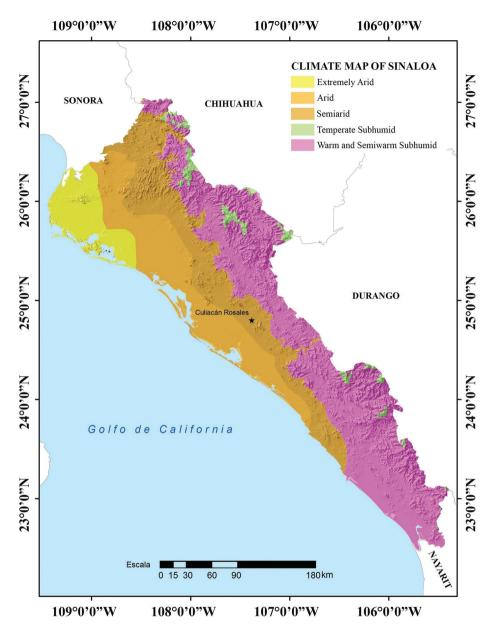


Figure 5. Climate map of the state of Sinaloa, Mexico (modified from García – Comisión Nacional para el Conocimiento y Uso de la Biodiversidad 1998).

Topolobampo, which covers 9.8% of the state surface territory, is characterized by an extreme arid climate with an average annual temperature above 22 °C, and eight continuous months of dry to very dry conditions. Heavy rains occur in the July-September, which represent more than 75% of the annual total (Fig. 5; Köppen modified by García 1998; INEGI 2017).

Materials and methods

We compiled this list of amphibians and reptiles of Sinaloa based on our field work, a thorough examination of the available literature on amphibians and reptiles in Sinaloa, and records of amphibians and reptiles from Sinaloa in VertNet.org. We only included species if we were able to confirm records, either by direct observation or through documented museum records or vouchers. We follow Frost (2019) and AmphibiaWeb (2019) (http://amphibiaweb.org) for amphibian names and Uetz and Hošek (2019) for reptile names. We generated species accumulation curves the total herpetofauna, amphibians, and reptiles using the year of the first recorded observation for each species. Such curves reasonably estimate potential species richness of amphibians and reptiles (Raxworthy et al. 2012). We determined the conservation status of each species from the IUCN Red List 2019-2 (IUCN 2019), SEMARNAT (2010), and Environmental Vulnerability Scores (Wilson et al. 2013a, b; Johnson et al. 2015). We determined the number of species found in Sinaloa that were shared with the four neighboring states using recent herpetofaunal check lists for Sonora (Lemos-Espinal et al., 2019a), Chihuahua (Lemos-Espinal et al. 2017), Durango (Lemos-Espinal et al. 2019b), and Navarit (Woolrich-Piña et al. 2016). We also included the Baja California Peninsula in this comparison, using Grismer (2002) and Hollingsworth et al. (2015) as species lists, since it used to be contiguous with the states of Sinaloa and Sonora. To avoid overestimation of the shared species in this region we excluded species occurring only on Islands Tiburón and San Esteban, since those are included in the Sonora Checklist but not the Peninsula proper.

Results and discussion

Sinaloa is home to 159 species of amphibians and reptiles representing 35 families (including two introduced: Gekkonidae and Typhlopidae) and 89 genera (including three introduced: *Gehyra, Hemidactylus*, and *Indotyphlops*) (Table 1). There are 39 species of amphibians (38 anurans [one introduced], and one salamander) and 120 reptiles (one crocodilian, 42 lizards [two introduced], 64 snakes [one introduced], and 13 turtles). The four introduced species are: the American Bullfrog (*Rana catesbeiana*), the Stumptoed Gecko (*Gehyra mutilata*), the Common House Gecko (*Hemidactylus frenatus*), and the Brahminy Blindsnake (*Indotyphlops braminus*). *Anolis utowanae* is the only species endemic to Sinaloa and is only known from the type specimen. There are six marine species that occur along the coast of Sinaloa (*Hydrophis platurus, Caretta caretta, Chelonia mydas, Eretmochelys imbricata, Lepidochelys olivacea*, and *Dermochelys coriacea*).

We suggest that there are 19 species (seven amphibians, 12 reptiles) that potentially occur in Sinaloa but that have not yet been documented in the state (Table 2). Eighteen of these species are found in Durango and Chihuahua near the border with eastern and northeastern Sinaloa, and one species is found in Nayarit near the border with southern Sinaloa. Distributional records reported in Lemos-Espinal and Smith (2007: Chihuahua), and Lemos-Espinal et al. (2019a: Durango) show that the range of these species is in close proximity to Sinaloa. Due to the relative inaccessibility of the Sierra

Table 1. Amphibians and reptiles of Sinaloa with distributional and conservation status. Vegetation Type: 1 = Tropical Deciduous Forest; 2 = Thorn Forest; 3 = Subtropical Mimosaceae Cacti; 4 = Oak Forest; 5 = Pine-Oak Forest; 6 = Marine; IUCN Status: DD = Data Deficient; LC = Least Concern, VU = Vulnerable, NT = Near Threatened; EN = Endangered; CE = Critically Endangered; NE = not Evaluated according to the IUCN Red List (The IUCN Red List of Threatened Species, Version 2019-2 (www.iucnredlist.org; accessed 26 October 2019); Environmental Vulnerability Score: EVS – the higher the score the greater the vulnerability: low (L) vulnerability species (EVS of 3–9); medium (M) vulnerability species (EVS of 10–13); and high (H) vulnerability species (EVS of 14–20) from Wilson et al. (2013a, b) and Johnson et al. (2015); conservation status in Mexico according to SEMARNAT (2010): P = in danger of extinction, A = threatened, Pr = subject to special protection, NL – not listed; Global Distribution: 0 = Endemic to Sinaloa; 1 = Endemic to Mexico; 2 = Shared between the US and Mexico; 3 = widely distributed from Mexico to Central or South America; 4 = widely distributed from the US to Central or South America; 5 = circumglobal distribution; 6 = Pacific and Indian Oceans; IN = Introduced to Sinaloa. Date in which the first record appeared; and Source of the first record.

	Vegetation	IUCN	EVS	SEMARNAT	Global	Date of first	Source
	type	Status			distribution	record	
Class Amphibia							
Order Anura							
Bufonidae							
Anaxyrus cognatus (Say, 1823)	3	LC	L (8)	NL	2	1974	UAZ Herpetology UAZ 38720
Anaxyrus kelloggi (Taylor, 1936)	1, 2, 3, 4	LC	H (14)	NL	1	1936	Taylor 1936
Anaxyrus mexicanus (Brocchi, 1879)	4, 5	NT	M (13)	NL	1	2009	Enderson et al. 2009
Anaxyrus punctatus (Baird & Girard, 1852)	1, 2, 3, 4	LC	L (5)	NL	2	1934	FMNH Amphibians and Reptiles 102426
Incilius alvarius (Girard, 1859)	1, 2, 3	LC	M (11)	NL	2	1953	MVZ:Herp:58724
Incilius marmoreus (Wiegmann, 1833)	1, 2, 4	LC	M (11)	NL	1	1925	CAS HERP 64980
Incilius mazatlanensis (Taylor, 1940)	1, 2, 4	LC	M (12)	NL	1	1940	Taylor 1940
Incilius occidentalis (Camerano, 1879)	4, 5	LC	M (11)	NL	1	1946	MVZ:Herp:44692
Rhinella horribilis (Wiegmann, 1833)	1, 2, 3, 4	NE	NE	NL	4	1905	UAZ Herpetology UAZ 55928
Craugastoridae							
Craugastor augusti (Dugès, 1879)	1, 4	LC	L (8)	NL	2	1955	KU KUH 41556
Craugastor hobartsmithi (Taylor, 1937)	1, 4	EN	H (15)	NL	1	1963	KU KUH 75259
Craugastor occidentalis (Taylor, 1941)	1, 4	DD	M (13)	NL	1	1897	USNM Amphibians & Reptiles 47433
Craugastor pygmaeus (Taylor, 1937)	1, 4	VU	L (9)	NL	1	1963	CAS HERP 175697
Craugastor vocalis (Taylor, 1940)	1, 4	LC	M (13)	NL	1	1955	KU KUH 41530
Eleutherodactylidae							
<i>Eleutherodactylus</i> <i>interorbitalis</i> (Langebartel & Shannon, 1956)	1, 4	DD	H (15)	Pr	1	1955	USNM Amphibians & Reptiles 139727
<i>Eleutherodactylus nitidus</i> (Peters, 1870)	1, 4	LC	M (12)	NL	1	1962	LACM Herps 90544

	Vegetation type	IUCN Status	EVS	SEMARNAT	Global distribution	Date of first record	Source
<i>Eleutherodactylus saxatilis</i> (Webb, 1962)	4	EN	H (17)	NL	1	1961	KU KUH 63326
<i>Eleutherodactylus teretistes</i> (Duellman, 1958)	1, 4	DD	H (16)	Pr	1	1963	KU KUH 75264
Hylidae							
Dryophytes arenicolor (Cope, 1886)	1, 4, 5	LC	L (7)	NL	2	1920	USNM Amphibians & Reptiles 84411
Dryophytes eximius (Baird, 1854)	5	LC	M (10)	NL	1	2019	https://www. inaturalist.org/ taxa/65551-Hyla- eximia
Exerodonta smaragdina (Taylor, 1940)	1, 4	LC	M (12)	Pr	1	1957	KU KUH 68719
Sarcohyla bistincta (Cope, 1877)	1, 4	LC	L (9)	Pr	1	1955	KU KUH 44567
Smilisca baudinii (Duméril & Bibron, 1841)	1, 2, 3, 4	LC	L (3)	NL	4	1955	Smith and Van Gelder 1955
Smilisca fodiens (Boulenger, 1882)	1, 2, 3, 4	LC	L (8)	NL	2	1882	Boulenger 1882
<i>Tlalocohyla smithii</i> (Boulenger, 1902)	1, 2, 4	LC	M (11)	NL	1	1953	UMMZ Herps 110915
Trachycephalus vermiculatus (Cope, 1877)	2	NE	L (4)	NL	3	1962	LACM Herps 6316
<i>Tripion spatulatus</i> Günther, 1882	1, 2	LC	M (13)	NL	1	1882	Günther 1882
Leptodactylidae					-	-	
Leptodactylus melanonotus (Hallowell, 1861)	1, 2, 3, 4	LC	L (6)	NL	3	1894	CAS HERP 3161
Microhylidae							
Gastrophryne mazatlanensis (Taylor, 1943)	1, 2, 4	NE	L (8)	NL	2	1943	Taylor 1943
<i>Hypopachus ustus</i> (Cope, 1866)	1, 2	LC	L (7)	Pr	3	1918	USNM Amphibians & Reptiles 73267
Hypopachus variolosus (Cope, 1866)	1, 2	LC	L (4)	NL	4	1883	Boulenger 1883
Phyllomedusidae						1	1
Agalychnis dacnicolor (Cope, 1864)	1, 2, 4	LC	M (13)	NL	1	1960	UF Herp 12855
Ranidae				274		***	1
Rana catesbeiana Shaw, 1802	NA	NA	NA	NA	NA	IN	D 1 4000
Rana forreri Boulenger, 1883	1, 2, 4	LC	L (3)	Pr	3	1883	Boulenger 1883
Rana magnaocularis Frost & Bagnara, 1976	1, 2, 3, 4	LC	M (12)	NL	1	1818	MVZ:Herp:175932
Rana pustulosa Boulenger, 1883	1, 2, 4	LC	L (3)	Pr	1	1953	MVZ:Herp:58962
Rana tarahumarae Boulenger, 1917	4, 5	VU	L (8)	NL	2	1985	UAZ Herpetology UAZ 46087
Scaphiopodidae	1.0.0 (10	L (2)	NU		1070	LITTED LL COOR
Scaphiopus couchi Baird, 1854	1, 2, 3, 4	LC	L (3)	NL	2	1970	UTEP:Herp:5902
Order Caudata							
Ambystomatidae Ambystoma rosaceum	4, 5	LC	H (14)	Pr	1	1954	CAS SUA 18388

Class Repellia Order Crocodylia Cocodylia Suborder Laccerllia Anguidae Barrie (arg) (18,38 1,4,5 LC M (10) Core (11,11,11,11,11,11,11,11,11,11,11,11,11,		Vegetation type	IUCN Status	EVS	SEMARNAT	Global distribution	Date of first record	Source
Croodylika: Croodylika acunu Cavier, 1, 2 VU H (14) Pr. 4 1912 LACM Herps 138123 Order Squamata Suboder Laccetilia Anguidae Barita efforts (Smith, 194, 5 NE H (15) NL 1 1994 AMNH 1942 L C. M (10) Pr. 2 1963 KU KUP3003 Gernhoutsu licephdu 4 L C. M (10) Pr. 2 1961 UMNZ Herps Dacyloidae	Class Reptilia	71				,		
Consolpha acana Cuvier, 1807 1, 2 VU H (14) Pr 4 1912 LACM Herps 138123 Order Squamata Suborder Lacertilia Anguida	Order Crocodylia							
1807 138123 Order Squamata Suborder Lacertilia Anguidae Bariai cillaria (Smith, 14, 5 NE H (15) NL 1 1904 AMNH 1942 Arguidae Bariai cillaria (Smith, 1942) 4, 5 LC M (10) Pr 2 1961 UIMMZ Herps (12044) Cerrbonous licophalue 4 LC L (6) Pr 2 1961 UIMMZ Herps (12044) Dacyloidae - - - 123044 32044 Anolis twosanae Barbour, 1 DD H (17) Pr 0 1932 Barbour 1932 Fablepharidae - - - 1963 CAS HERP 115551 Golomper, 1885 LC H (11) Pr 2 1963 LACM Herps 1936(73 Cakomidae (Introduced) -	Crocodylidae							
Order Spaanata Suborder Lacertilia Suborder Lacertilia Anguida Barriae Illarit (Smith, 1942) 4, 5 NE H (15) NL 1 1904 AMNH Byriae Illarit (Smith, 1942) 4, 5 LC M (10) Pr 2 1963 KU KUH 78903 Gerrhonstue licophalus 4 LC L (6) Pr 2 1961 UMWZ Herps Jackyloidae		1, 2	VU	H (14)	Pr	4	1912	-
Suborder Lacertilia Anguidae Imagina elementaria e							1	
Angulae Barisia ciliaris (Gmith, 4, 5 NE H (15) NL 1 1904 AdMNH 1942) Elgaria (Liaris (Gray, 1838 1, 4, 5 LC M (10) Pr 2 1963 KUK KUI 78903 Elgaria (Ligra), Fassa 4 LC L (6) Pr 2 1961 UMMA2 Herps Ocershornsub locophula 4 LC L (6) Pr 2 1961 UMMA2 Herps Jack stochast Table phasing 1, 2, 3, 4 LC M (13) NL 1 1834 Wiegmann 1834 Analis stochaster Barbour, 1 DD H (17) Pr 0 1932 Barbour 1932 1932 Eablepharidae Calonys facianu (1, 2 LC H (17) NL 1 1963 LACM Herps 1858 3 LC M (11) Pr 2 1963 LACM Herps 1858 Geyne matilata NA NA NA NA NA NA NA NA NA N	^							
Intrinsicalization (Smith, 1942) Image: Appendix of the system of the syst								
1942) Herpecology R-885 Elgaria kingii Gray, 1838 1, 4, 5 LC M (10) Pr 2 1961 UMMX Herps Gerbonatu lacephalus 4 LC L (6) Pr 2 1961 UMMX Herps Jactyloida		4.5	NE	H (15)	NL	1	1904	AMNH
Gerrhonotus liscephulu 4 LC L (6) Pr 2 1961 UMMZ Herps Multi nobulata 1, 2, 3, 4 LC M (13) NL 1 1834 Wiegmann, 1834 Andis nobulata 1, 2, 3, 4 LC M (13) NL 1 1834 Wiegmann, 1834 Andis nobulata 1 DD H (17) Pr 0 1932 Barbour 1932 1332 Eablepharidae		1, 5	1.12			-	1,01	
Wiegmann, 1828 Lo Lo <thlo< th=""> Lo Lo</thlo<>	<i>Elgaria kingii</i> Gray, 1838	1, 4, 5	LC	M (10)	Pr	2	1963	KU KUH 78903
Dacryloidae Anelis nebulosus Wilegmann (1834) Wilegmann (1834) Anelis nebulosus (Ni egmann, 1834) M. 1 1834 Wiegmann (1834) Anelis utenuunae Barbour, 1 DD H (17) Pr 0 1932 Barbour 1932 1932 Eublepharidae CAS HERP 115551 CAS HERP 115551 Coleonyx uriegatus (Baird, 3 L.C M (11) Pr 2 1963 LACM Herps 1858) Coleonyx uriegatus (Baird, 3 L.C M (11) Pr 2 1963 LACM Herps 93673 Gekkonidae (Introduced) Geforts mutilata (NA NA NA NA NA NA NA Schlegel, 1836 NA Schlegel, 1836 NA Schlegel, 1836 NC Herp R-7012 Heloderma isopectum 3 NT H (15) A 2 1966 TNHC Herpeology 10721 Wiegmann, 1829 1, 2 NE H (19) NL 1 10964 USNM Amphibians Smith, 1972 Icope, 1869 NT H (15) A 2 1966 TNHC Herpeology 10721 Iguanidae	Gerrhonotus liocephalus	4	LC	L (6)	Pr	2	1961	UMMZ Herps
Andis nebulons 1, 2, 3, 4 LC M (13) NL 1 1834 Wiegmann 1834 (Wiegmann, 1834) 1 DD H (17) Pr 0 1932 Barbour 1932 1932 Eublepharidae Coleonys, fricaitut 1, 2 LC H (17) NL 1 1963 CAS HERP 115551 Caleonys, fraintu 3 LC M (11) Pr 2 1963 LACM Herps 1858) 2 93673 Gekkonidae (Introduced) Gefyra mutilata NA	Wiegmann, 1828							123044
(Wiegmann, 1834) Anoli vituounate Barbour, 1932 D U </td <td>Dactyloidae</td> <td></td> <td></td> <td></td> <td></td> <td></td> <td></td> <td></td>	Dactyloidae							
$ \begin{array}{ c c c c c c c c c c c c c c c c c c c$	Anolis nebulosus	1, 2, 3, 4	LC	M (13)	NL	1	1834	Wiegmann 1834
1932 Lub Lub <thlub< th=""> <thlub< td="" thr<=""><td></td><td></td><td></td><td></td><td></td><td></td><td></td><td></td></thlub<></thlub<>								
		1	DD	H (17)	Pr	0	1932	Barbour 1932
	Eublepharidae					1		1
(Boulenger, 1885) Image: Caleonye variegatus (Baird, 1) Image: C	^	1, 2	LC	H (17)	NL	1	1963	CAS HERP 115551
$\begin{array}{ c c c c c c c c c c c c c c c c c c c$	5 5							
Gekkonidae (Introduced) NA		3	LC	M (11)	Pr	2	1963	· ·
Geyhn mutilata (Wiegmann, 1834) NA								,,,,,,,,,,,,,,,,,,,,,,,,,,,,,,,,,,,,,,,
Wiegmann, 1834) NA	,	NA	NA	NA	NA	NA		
Hemidactylus frenatus Schlegel, 1836 NA NA NA NA NA NA NA NA Heloderma borridum 1, 2 LC M (11) A 3 1700 MCZ Herp R-7012 Wiegmann, 1829 3 NT H (15) A 2 1966 TNHC Herpetology 107291 Iguanidae Crenosaura macrolopha 1, 2 NE H (19) NL 1 1904 USNM Amphibians & Reptiles 33571 Crenosaura pectinata (1, 2 NE H (19) NL 1 1886 Cope 1886 Oiposaurus dorsalis (Baird 3 LC M (11) NL 2 1933 LACM Herps 8646 & Girard, 1852) 2 LC M (12) Pr 3 1894 CAS SUR 2868 Phsynosomatidae 1, 2, 4 LC M (13) NL 2 1874 Bocourt 1874 Bocourt, 1874 2 1874 Bocourt 1874 & & & & & & & & & & & & & & & & & & &	~		1111		141	1111		
Schlegel, 1836 Image: Constraint of the second		NA	NA	NA	NA	NA		
Helodermatidae Image: Construct of the second								
Wiegmann, 1829 Image: Constraint of the system Image: Constrainter of the system Image: Constraint of the syst						1	1	1
Wiegmann, 1829 A Construction	Heloderma horridum	1, 2	LC	M (11)	А	3	1700	MCZ Herp R-7012
Cope, 1869 107291 Iguanidae Image: Cenosaura macrolopha 1, 2 NE H (19) NL 1 1904 USNM Amphibians & Reptiles 33571 Crenosaura macrolopha 1, 2 NE H (19) NL 1 1904 USNM Amphibians & Reptiles 33571 Crenosaura pectinata 1, 2 NE H (15) NL 1 1886 Cope 1886 (Wiegmann, 1834) Diposaurus dorsalis (Baird 3 LC M (11) NL 2 1933 LACM Herps 8646 & Girard, 1852) Image: Cope 1886 M (12) Pr 3 1894 CAS SUR 2868 1758) Image: Cope 1885 Image: Cope 1886 M (12) Pr 3 1894 CAS SUR 2868 1758) Image: Cope 1885 Image: Cope 1886 M (12) A 2 1894 CAS HERP 3390 Blainville, 1835 Image: Cope 1887 Image: Cope 1886 M (12) A 2 1894 Bocourt 1874 Bocourt, 1874 Image: Cope 1886 M (13) NL	Wiegmann, 1829							1
Cope, 1869 107291 Iguanidae Image: Cenosaura macrolopha 1, 2 NE H (19) NL 1 1904 USNM Amphibians & Reptiles 33571 Crenosaura macrolopha 1, 2 NE H (19) NL 1 1904 USNM Amphibians & Reptiles 33571 Crenosaura pectinata 1, 2 NE H (15) NL 1 1886 Cope 1886 (Wiegmann, 1834) Diposaurus dorsalis (Baird 3 LC M (11) NL 2 1933 LACM Herps 8646 & Girard, 1852) Image: Cope 1886 M (12) Pr 3 1894 CAS SUR 2868 1758) Image: Cope 1885 Image: Cope 1886 M (12) Pr 3 1894 CAS SUR 2868 1758) Image: Cope 1885 Image: Cope 1886 M (12) A 2 1894 CAS HERP 3390 Blainville, 1835 Image: Cope 1887 Image: Cope 1886 M (12) A 2 1894 Bocourt 1874 Bocourt, 1874 Image: Cope 1886 M (13) NL	Heloderma suspectum	3	NT	H (15)	А	2	1966	TNHC Herpetology
$ \begin{array}{c c c c c c c c c c c c c c c c c c c $	Cope, 1869							
Smith, 1972 & Reptiles 33571 Ctenosaura pectinata 1, 2 NE H (15) NL 1 1886 Cope 1886 (Wiegmann, 1834) Dipsosaurus dorsalis (Baird 3 LC M (11) NL 2 1933 LACM Herps 8646 & Girard, 1852) Iguana iguana (Linnaeus, 1, 2 LC M (12) Pr 3 1894 CAS SUR 2868 1758) Image: Comparison of the second sec	Iguanidae							
Ctenosaura pectinata 1, 2 NE H (15) NL 1 1886 Cope 1886 (Wiegmann, 1834) Dipsosaurus dorsalis (Baird & Girard, 1852) 3 LC M (11) NL 2 1933 LACM Herps 8646 ////////////////////////////////////	Ctenosaura macrolopha	1, 2	NE	H (19)	NL	1	1904	USNM Amphibians
(Wiegmann, 1834) Image: Construct of the second secon	Smith, 1972							& Reptiles 33571
Diposaurus dorsalis (Baird 3 LC M (11) NL 2 1933 LACM Herps 8646 & Girard, 1852) Iguana iguana (Linnaeus, 1, 2 LC M (12) Pr 3 1894 CAS SUR 2868 1758) Phrynosomatidae Image: Callisaurus draconoides 1, 2, 3 LC M (12) Pr 3 1894 CAS SUR 2868 Phrynosomatidae Image: Callisaurus draconoides 1, 2, 3 LC M (12) A 2 1894 CAS HERP 3390 Blainville, 1835 Image: Callisaurus draconoides 1, 2, 4 LC M (13) NL 2 1874 Bocourt 1874 Bocourt, 1874 Image: Callisaurus draconoides 1, 2, 3, 4 LC M (13) NL 2 1898 USNM Amphibians & & & & & & & & & & & & & & & & & & &	Ctenosaura pectinata	1, 2	NE	H (15)	NL	1	1886	Cope 1886
& Girard, 1852) Image: Constraint of the second secon								
Iguana iguana (Linnaeus, 1758) 1, 2 LC M (12) Pr 3 1894 CAS SUR 2868 Phrynosomatidae Callisaurus draconoides 1, 2, 3 LC M (12) A 2 1894 CAS SUR 2868 Callisaurus draconoides 1, 2, 3 LC M (12) A 2 1894 CAS HERP 3390 Blainville, 1835 I.C M (13) NL 2 1874 Bocourt 1874 Bocourt, 1874 Incomparison solare Gray, 1, 2, 3, 4 LC H (14) NL 2 1898 USNM Amphibians 845 Incomparison solare Gray, 1, 2, 4 NE H (16) NL 1 1897 USNM Amphibians Sceloporus albiventris 1, 2, 4 NE H (15) NL 1 1946 MVZ:Herp:44695 Boulenger, 1894 Incomparison solare Carkii Baird & 1, 2, 3, 4 LC M (10) NL 2 1893 Steipneger 1893 Girard, 1852 Incomparison solare Carkii Baird & 1, 2, 3, 4 LC M (10) NL 2<	1 .	3	LC	M (11)	NL	2	1933	LACM Herps 8646
Phrynosomatidae Callisaurus draconoides 1, 2, 3 LC M (12) A 2 1894 CAS HERP 3390 Blainville, 1835 M M	Iguana iguana (Linnaeus,	1, 2	LC	M (12)	Pr	3	1894	CAS SUR 2868
Callisaurus draconoides 1, 2, 3 LC M (12) A 2 1894 CAS HERP 3390 Blainville, 1835 IIIIIIIIIIIIIIIIIIIIIIIIIIIIIIIIIIII								
Blainville, 1835 Image: Constraint of the second seco			10	1.40			100 (CHO LUEDD ARRO
Bocourt, 1874 Image: Constraint of the second		1, 2, 3	LC	M (12)	А	2	1894	CAS HERP 3390
Phrynosoma solare Gray, 1845 1, 2, 3, 4 LC H (14) NL 2 1898 USNM Amphibians & Reptiles 47541 Sceloporus albiventris 1, 2, 4 NE H (16) NL 1 1897 USNM Amphibians & Reptiles 47541 Sceloporus albiventris 1, 2, 4 NE H (16) NL 1 1897 USNM Amphibians & Reptiles 47678 Sceloporus bulleri 1, 4 LC H (15) NL 1 1946 MVZ:Herp:44695 Boulenger, 1894	Holbrookia elegans	1, 2, 4	LC	M (13)	NL	2	1874	Bocourt 1874
1845 & Reptiles 47541 Sceloporus albiventris 1, 2, 4 NE H (16) NL 1 1897 USNM Amphibians & Reptiles 47678 Sceloporus bulleri 1, 4 LC H (15) NL 1 1946 MVZ:Herp:44695 Boulenger, 1894	Bocourt, 1874							
Sceloporus albiventris 1, 2, 4 NE H (16) NL 1 1897 USNM Amphibians & Reptiles 47678 Sceloporus bulleri 1, 4 LC H (15) NL 1 1946 MVZ:Herp:44695 Boulenger, 1894 1 1946 MVZ:Herp:44695 Sceloporus clarkii Baird & Girard, 1852 1, 2, 3, 4 LC M (10) NL 2 1893 Stejneger 1893 Sceloporus jarrovii Cope, 1, 4, 5 LC M (11) NL 2 1956 UAZ Herpetology		1, 2, 3, 4	LC	H (14)	NL	2	1898	-
Sceloporus bulleri 1,4 LC H (15) NL 1 1946 MVZ:Herp:44695 Boulenger, 1894	Sceloporus albiventris	1, 2, 4	NE	H (16)	NL	1	1897	USNM Amphibians
Boulenger, 1894 Image: Constraint of the system Constraint of the system <thconstraint of="" system<="" th="" the=""> Constraint</thconstraint>		1 4	IC	11(15)	NT	1	1046	1
Sceloporus clarkii Baird & 1, 2, 3, 4 LC M (10) NL 2 1893 Stejneger 1893 Girard, 1852 Sceloporus jarrovii Cope, 1, 4, 5 LC M (11) NL 2 1956 UAZ Herpetology		1,4	LC	н (15)	NL		1946	MVZ:Herp:44695
Sceloporus jarrovii Cope, 1, 4, 5 LC M (11) NL 2 1956 UAZ Herpetology	Sceloporus clarkii Baird &	1, 2, 3, 4	LC	M (10)	NL	2	1893	Stejneger 1893
		1, 4, 5	LC	M (11)	NL	2	1956	UAZ Herpetology UAZ 02688

	Vegetation type	IUCN Status	EVS	SEMARNAT	Global distribution	Date of first record	Source
<i>Sceloporus magister</i> Hallowell, 1854	1, 2, 3	LC	L (9)	NL	2	1961	CM Herps 38193
Sceloporus nelsoni Cochran, 1923	1, 2	LC	M (13)	NL	1	1923	Cochran 1923
<i>Sceloporus poinsettii</i> Baird & Girard, 1852	4, 5	LC	M (12)	NL	2	1954	LACM Herps 97377
Sceloporus shannonorum Langebartel, 1959	4	NE	H (15)	NL	1	1959	UCM:Herp:12951
Sceloporus spinosus Weigmann, 1828	1, 2, 4, 5	LC	M (12)	NL	1	1959	UCM:Herp:12949
Sceloporus utiformis Cope, 1864	1, 2	LC	H (15)	NL	1	1897	USNM Amphibians & Reptiles 47687
Sceloporus virgatus Smith, 1938	4	LC	H (15)	NL	2	1969	CAS HERP 155905
Urosaurus bicarinatus (Duméril, 1856)	1, 2	LC	M (12)	NL	1	1934	FMNH Amphibians and Reptiles 106516
Urosaurus ornatus (Baird & Girard, 1852)	1, 2	LC	M (10)	NL	2	1899	USNM Amphibians & Reptiles 46628
Phyllodactylidae							· · ·
Phyllodactylus homolepidurus Smith, 1935	1, 2	LC	H (15)	Pr	1	1964	LACM Herps 93782
Phyllodactylus lanei Smith, 1935	1, 2	LC	H (15)	NL	1	1936	Taylor 1936
Phyllodactylus tuberculosus Wiegmann, 1835	1, 2	LC	L (8)	NL	3	1897	Van Denburgh 1897
Scincidae			1		1		
Plestiodon callicephalus (Bocourt, 1879)	1, 2, 4	LC	M (12)	NL	2	1962	KU KUH 73745
Plestiodon colimensis (Taylor 1935)	1, 2	DD	H (14)	Pr	1	1955	KU KUH 44733
Plestiodon parviauriculatus (Taylor, 1933)	1, 2, 4	DD	H (15)	Pr	1	1967	CAS HERP 155915
Plestiodon parvulus (Taylor, 1933)	2, 4	DD	H (15)	NL	1	1964	KU KUH 91415
Teiidae							
Aspidoscelis communis (Cope, 1978)	1, 2	LC	H (14)	Pr	1	1897	Van Denburgh 1897
Aspidoscelis costatus (Cope, 1878)	1, 2, 3	LC	M (11)	Pr	1	1953	MVZ: Herp:59184
Aspidoscelis stictogrammus (Burger, 1950)	1, 2, 3	LC	H (14)	NL	2	1974	CAS HERP 222149
Aspidoscelis tigris (Baird & Girard, 1852)	1, 2, 3	LC	L (8)	NL	2	1955	KU KUH 44724
Order Squamata							
Suborder Serpentes							
Boidae					1		
Boa sigma Smith, 1943	1, 2, 3	NE	H (15)	NL	1	1898	USNM Amphibians & Reptiles 46503
Colubridae		x -					
Arizona elegans Kennicott, 1859	1, 2	LC	L (5)	NL	1	1962	CAS HERP 93858
Chilomeniscus stramineus Cope, 1860	1, 2	LC	L (8)	Pr	2	1975	LACM Herps 121310
<i>Conopsis nasus</i> Günther, 1858	4, 5	LC	M (11)	NL	1	1963	CAS SUR 23795

	Vegetation type	IUCN Status	EVS	SEMARNAT	Global distribution	Date of first record	Source
Drymarchon melanurus (Duméril, Bribon & Duméril, 1854)	1, 2, 3, 4	LC	L (6)	NL	4	1897	USNM Amphibians & Reptiles 46430
Drymobius margaritiferus (Schlegel, 1837)	1, 2	LC	L (6)	NL	4	1957	MSUM HE HE. 180
<i>Geagras redimitus</i> Cope, 1875	1, 2	DD	H (14)	Pr	1	1936	Taylor 1936
<i>Gyalopion quadrangulare</i> (Günther, 1893)	1, 2, 3	LC	M (11)	Pr	2	1893	Günther 1893
Lampropeltis greeri Webb, 1961	1, 4	NE	NE	NL	1	2009	Enderson et al. 2009
<i>Lampropeltis</i> <i>nigrita</i> Zweifel & Norris, 1955	1, 2, 3	NE	NE	NL	2	1961	LACM Herps 75333
<i>Lampropeltis polyzona</i> Cope, 1860	1, 2, 3	LC	L (7)	NL	1	1953	MVZ: Herp:59295
<i>Lampropeltis webbi</i> Bryson, Dixon & Lazcano, 2005	4	DD	H (16)	NL	1	2005	Bryson et al. 2005
Leptophis diplotropis (Günther, 1872)	1, 2, 3, 4	LC	H (14)	А	1	1897	Van Denburgh 1897
Masticophis bilineatus Jan, 1863	1, 2, 3	LC	M (11)	NL	2	894	CAS HERP 3391
Masticophis flagellum Shaw, 1802	1, 2, 3	LC	L (8)	А	2	1904	USNM Amphibians & Reptiles 33570
<i>Masticophis mentovarius</i> (Duméril, Bribon & Duméril, 1854	1, 2, 3, 4	LC	L (6)	А	3	1959	UAZ Herpetology UAZ 16305
Mastigodryas cliftoni (Hardy, 1964)	1, 4	NE	H (14)	NL	1	1962	KU KUH 73490
Mastigodryas melanolomus (Cope 1868)	1, 2	LC	L (6)	NL	3	1963	KU KUH 80746
Oxybelis aeneus (Wagler, 1824)	1, 2	NE	L (5)	NL	4	1925	CAS HERP 64981
Phyllorhynchus browni Stejneger, 1890	1, 2, 3	LC	M (13)	Pr	2	1954	KU KUH 37597
Phyllorhynchus decurtatus (Cope, 1868)	1, 2, 3	LC	M (11)	NL	2	1962	KU KUH 73609
Pituophis catenifer (Blainville, 1835)	1, 2, 3, 4	LC	L (9)	NL	2	1953	MVZ: Herp:59289
Pituophis deppei (Dumeril, 1853)	4	LC	H (14)	А	1	1975	LACM Herps 136856
Pseudoficimia frontalis (Cope, 1864)	1, 2	LC	M (13)	NL	1	1958	LACM Herps 103652
Rhinocheilus lecontei Baird & Girard, 1853	1, 2	LC	L (8)	NL	2	1956	UMMZ Herps 114488
<i>Salvadora bairdii</i> Jan & Sordelli, 1860	1, 2, 4	LC	H (15)	Pr	1	1961	MSUM HE HE. 11367
Salvadora deserticola Schmidt, 1940	1, 2, 3	NE	H (14)	NL	2	1910	Smith 1941
Salvadora hexalepis (Cope, 1867)	1, 2, 3	LC	M (10)	NL	2	1962	KU KUH 73627
Senticolis triaspis (Cope, 1866)	1, 2	LC	L (6)	NL	4	1960	LACM Herps 103798
Sonora aemula (Cope, 1879)	1, 2, 4	NT	H (16)	Pr	1	1956	UAZ Herpetology UAZ 16533
Sonora mutabilis Stickel, 1943	1, 2	LC	H (14)	NL	1	??	UTA UTA-R 7227

	Vegetation type	IUCN Status	EVS	SEMARNAT	Global distribution	Date of first record	Source
Sympholis lippiens Cope, 1862	1, 2	NE	H (14)	NL	1	1960	LACM Herps 103696
Tantilla bocourti (Günther, 1895)	1, 4	LC	L (9)	NL	1	1968	CAS HERP 155923
<i>Tantilla calamarina</i> Cope, 1866	2	LC	M (12)	Pr	1	1875	Cope 1875
Tantilla wilcoxi Stejneger, 1902	4, 5	LC	M (10)	NL	2	1968	CAS HERP 155925
<i>Tantilla yaquia</i> Smith, 1942	1, 2	LC	M (10)	NL	2	1925	CAS HERP 64976
Trimorphodon	1, 2, 3, 4	NE	H (15)	NL	1	1936	Taylor 1936
<i>paucimaculatus</i> Taylor, 1936	-, _, _, , , -		(-))		_		
<i>Trimorphodon tau</i> Cope, 1870	1, 2	LC	M (13)	NL	1	1953	FMNH Amphibians and Reptiles 71531
Dipsadidae					1		1
Coniophanes lateritius Cope, 1862	1, 2	DD	M (13)	NL	1	1963	KU KUH 83401
Diadophis punctatus (Linnaeus, 1766)	4	LC	L (4)	NL	2	1964	UTEP:Herp:4026
Geophis dugesii Bocourt, 1883	4	LC	M (13)	NL	1	1972	CM Herps 69071
Hypsiglena chlorophaea Cope, 1860	1, 2, 3	NE	L (8)	NL	2	1956	TCWC Herpetology 12603
Hypsiglena torquata (Günther, 1860)	1, 2	LC	L (8)	Pr	1	1894	CAS HERP 3394
Imantodes gemmistratus (Cope, 1861)	1, 2, 3	LC	L (6)	Pr	3	1956	UMMZ Herps 114466
Leptodeira maculata (Hallowell, 1861)	1, 2	LC	L (7)	Pr	1	1918	USNM Amphibians & Reptiles 62201
<i>Leptodeira punctata</i> (Peters, 1866)	1, 2, 3	LC	H (17)	NL	1	1897	Van Denburgh 1897
<i>Leptodeira splendida</i> Günther, 1895	1, 2	LC	H (14)	NL	1	1897	USNM Amphibians & Reptiles 46459
Rhadinaea hesperia Bailey, 1940	1, 4	LC	M (10)	Pr	1	1897	USNM Amphibians & Reptiles 46456
Tropidodipsas annulifera (Boulenger, 1894)	1, 2	LC	M (13)	Pr	1	1960	LACM Herps 7115
Tropidodipsas philippi (Jan, 1863)	1, 2	LC	H (14)	Pr	1	1962	KU KUH 73640
Elapidae							
Hydrophis platurus (Linnaeus, 1766)	6	LC	NE	NL	6	1951	SDNHM Herps 41205
Micruroides euryxanthus (Kennicott, 1860)	1, 2	LC	H (15)	A	2	1956	UMMZ Herps 114637
Micrurus distans (Kennicott, 1860)	1, 2, 3	LC	H (14)	Pr	1	1962	LACM Herps 7187
Leptotyphlopidae					1	I	
Rena dugesii (Bocourt, 1881)	1, 2	NE	NE	NL	1	1894	CAS SUR 1776
Natricidae	1		1		1	1	1
<i>Storeria storerioides</i> (Cope, 1865)	4, 5	LC	M (11)	NL	1	1961	UMMZ Herps 123036
<i>Thamnophis cyrtopsis</i> (Kennicott, 1860)	1, 2, 3, 4	LC	L (7)	А	4	1897	USNM Amphibians & Reptiles 46457
Thamnophis validus (Kennicott, 1860)	1, 2, 3	NE	M (12)	NL	1	1879	Fischer 1879

	Vegetation type	IUCN Status	EVS	SEMARNAT	Global distribution	Date of first record	Source	
Typhlopidae								
Indotyphlops braminus	NA	NA	NA	NA	NA			
(Daudin, 1803)								
Viperidae								
Agkistrodon bilineatus	1, 2	NT	M (11)	Pr	3	1961	UTEP:Herp:4022	
(Günther, 1863)							_	
Crotalus atrox Baird & Girard, 1853	3	LC	L (9)	Pr	2	1953	MVZ:Herp:59310	
Crotalus basiliscus (Cope, 1864)	1, 2, 3, 4	LC	H (16)	Pr	1	1925	CAS HERP 64974	
Crotalus lepidus (Kennicott, 1861)	4	LC	M (12)	Pr	2	1953	MVZ:Herp:59310	
Crotalus molossus Baird & Girard, 1853	1, 2, 4	LC	L (8)	Pr	2	1963	KU KUH 78964	
Crotalus stejnegeri Dunn, 1919	1	VU	H (17)	А	1	1919	Dunn 1919	
Order Testudines	1	1	1 1		1	1	1	
Chelonidae								
Caretta caretta (Linnaeus, 1758)	6	VU	NE	Р	5	1969	Hardy and McDiarmid 1969	
Chelonia mydas (Linnaeus, 1758)	6	EN	NE	Р	5	1960	UF Herp 39694	
<i>Eretmochelys imbricata</i> (Linnaeus, 1766)	6	CR	NE	Р	5	1969	Hardy and McDiarmid 1969	
Lepidochelys olivacea (Eschscholtz, 1829)	6	VU	NE	Р	5	1882	USNM Amphibians & Reptiles 211387	
Dermochelyidae								
Dermochelys coriacea (Vandelli, 1761)	6	VU	NE	Р	5	1969	Hardy and McDiarmid 1969	
Emydidae								
Terrapene nelsoni Stejneger, 1925	1, 2	DD	H (18)	Pr	1	1962	LACM Herps 164113	
Trachemys nebulosa (Van Denburgh, 1895)	3	NE	H (18)	NL	1	1965	UMNH:Herp:6040	
Trachemys ornata (Gray, 1831)	1, 2	VU	H (19)	Pr	1	1831	Gray 1831	
Geoemydidae								
Rhinoclemmys pulcherrima (Gray, 1855)	1, 2, 3	NE	L (8)	NL	3	1868	ANSP HRP	
Kinosternidae					1	1	1	
Kinosternon alamosae Berry & Legler, 1980	1, 2, 3	DD	H (14)	Pr	1	1957	LACM Herps 105397	
Kinosternon hirtipes (Wagler, 1830)	1, 2	LC	M (10)	Pr	2	1936	Taylor 1936	
Kinosternon integrum LeConte, 1854	1, 2, 3	LC	M (11)	Pr	1	1882	USNM Amphibians & Reptiles 12607	
Testudinidae	1				1	1		
Gopherus evgoodei Edwards, Karl, Vaughn, Rosen, Meléndez-Torres & Murphy, 2016	1, 2, 3	VU	NE	NL	1	1963	CAS HERP 142243	

Madre Occidental in eastern Sinaloa, and the lack of security in this region, these species have not yet been documented, but as conditions improve it is likely that they will be recorded in Sinaloa. The results of the species accumulation curves suggest that after a

Taxon	Explanation
Class Amphibia	
Order Anura	
Bufonidae	
Anaxyrus compactilis (Wiegmann, 1833)	Likely to occur in eastern Sinaloa
Incilius mccoyi Santos-Barrera & Flores-Villela, 2011	Likely to occur in northeastern Sinaloa
Craugastoridae	
Craugastor tarahumaraensis (Taylor, 1940)	Likely to occur in northeastern Sinaloa
Eleutherodactylidae	
Eleutherodactylus pallidus (Duellman, 1958)	Likely to occur in southeastern Sinaloa
Hylidae	
Dryophytes wrightorum (Taylor, 1939)	Likely to occur in northeastern Sinaloa
Ranidae	
Rana chiricahuensis Platz & Mecham, 1979	Likely to occur in eastern Sinaloa
Order Caudata	
Ambystomatidae	
Ambystoma silvense Webb, 2004	Likely to occur in eastern Sinaloa
Class Reptilia	
Order Squamata	
Suborder Lacertilia	
Eublepharidae	
Coleonyx elegans Gray, 1845	Likely to occur in southern Sinaloa
Phrynosomatidae	
Sceloporus grammicus Wiegmann, 1828	Likely to occur in eastern Sinaloa
Sceloporus lemosespinali Lara-Góngora, 2004	Likely to occur in northeastern Sinaloa
Sceloporus scalaris Weigmann, 1828	Likely to occur in eastern Sinaloa
Order Squamata	
Suborder Serpentes	
Dipsadidae	
Rhadinaea laureata (Günther, 1868)	Likely to occur in eastern Sinaloa
Natricidae	
<i>Thamnophis eques</i> (Reuss, 1834)	Likely to occur in eastern-southeastern Sinaloa
Thamnophis errans Smith, 1942	Likely to occur in eastern Sinaloa
Thamnophis melanogaster (Peters, 1864)	Likely to occur in eastern Sinaloa
Thamnophis nigronuchalis Thompson, 1957	Likely to occur in eastern Sinaloa
Thamnophis pulchrilatus (Cope, 1885)	Likely to occur in eastern Sinaloa
Thamnophis unilabialis Tanner, 1985	Likely to occur in northeastern Sinaloa
Viperidae	
Crotalus pricei Van Denburgh, 1895	Likely to occur in eastern and northeastern Sinaloa

Table 2. List of amphibian and reptile species that potentially occur in Sinaloa.

steep increase in the number of recorded species of amphibians and reptiles in Sinaloa during the 20th century, the accumulation of newly documented species is leveling off, at least for the entire herpetofauna and for reptiles (Fig. 6). This indicates that the current checklist may be relatively complete, although the continued accumulation of amphibians suggests that there are still likely some species to be discovered in Sinaloa. Thus, we suspect that there may be some additions to the herpetofauna, including those suspected above, that will result from further survey and taxonomic work in Sinaloa in the future.

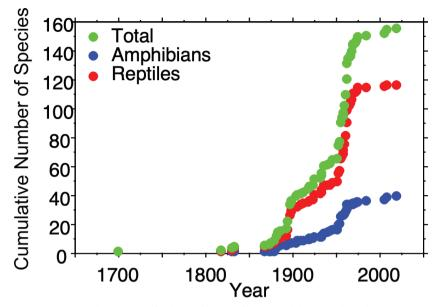


Figure 6. Species accumulation curves for the total herpetofauna, amphibians, and reptiles in Sinaloa, Mexico.

General distribution

Twenty-one of the 39 species of amphibians in Sinaloa are endemic to Mexico, two of which are restricted to small areas in the Sierra Madre Occidental of Sinaloa and adjacent Durango, or Sinaloa, Nayarit, and Jalisco. Twelve are primarily distributed along the Pacific Coast and western slopes of the Sierra Madre Occidental. Two are characteristic of the Sierra Madre Occidental, and five have a widespread or spotty distribution in the Sierra Madre Occidental, central Mexico, and Sierra Madre del Sur. Of the 18 amphibian species in Sinaloa not endemic to Mexico, one is introduced, nine are found in the United States and Mexico, five are distributed from Mexico to Central or South America, and three have a wide distribution from the United States to Central or South America (Table 1). The American Crocodile (Crocodylus acutus) is widely distributed from southern Florida in the United States, and along the Pacific Coast of Mexico from Sonora to northern South America, including the Caribbean and the Yucatan Peninsula. Twenty of the 42 species of lizards that occur in the state are endemic to Mexico, one is endemic to Sinaloa, three are restricted to localities in the northern part of the Sierra Madre Occidental, one has a spotty distribution in Sinaloa and Colima, and one has a spotty distribution in the Pacific Coast from Sinaloa to Michoacán. Twelve species are found on the western slopes of the Sierra Madre Occidental and the Pacific Coast, one occurs in both the Sierra Madre Occidental and the Sierra Madre Oriental, and one is widely distributed in northern and central Mexico. The remaining 22 species of lizards that inhabit Sinaloa are not endemic to Mexico. Seventeen of the non-endemic species of lizards are found in the United States and Mexico, three are distributed from Mexico to Central America,

and two are introduced to Sinaloa (Table 1). Thirty-four of the 64 species of snakes that inhabit Sinaloa are endemic to Mexico. Of the 30 snake species not endemic to Mexico, 19 are found in the United States and Mexico, four range from Mexico to Central or even South America, five are found from central or southern United States to Central or South America, one is a sea snake distributed across the Pacific and Indo-Pacific Oceans, and one is introduced to Sinaloa (Table 1). Six of the13 species of turtles found in Sinaloa are endemic to Mexico, one is found in the United States and Mexico, one is distributed from Mexico to Central America, and five have a circumtropical or circumglobal distribution (Table 1). One of the six endemic species of turtles that inhabit Sinaloa is shared with Baja California Sur (*Trachemys nebulosa*). This species was probably introduced in the Cape Region of Baja California by Sinaloan miners (T. Van Devender, pers. comm.).

Habitat types

The vegetation type that hosts the highest number of amphibian and reptile species is the Tropical Deciduous Forest, which includes semi-deciduous forest, with 121 species, which represents 77.6% of the total number of species found in Sinaloa. The second highest number of amphibian and reptile species is hosted by "Thorn Forest" with 104 species, which represents 66.7% of the total species of Sinaloa. According to INEGI (2017), these two types of vegetation together occupy approximately 36% of the state. These are the two dominant vegetation types in the state, and they are also the vegetation types that originally appeared in what are now the agricultural areas of Sinaloa, which now occupy approximately 38.5% of the state surface territory (INEGI 2017). In addition, they are the types of vegetation, which due in part to their location, have been more studied from the herpetofaunistic point of view. On the other hand, the Oak Forest of Sinaloa, hosts 70 species (44.9%) of amphibians and reptiles, and the Pine-oak Forest, limited to the highest parts of the Sierra Madre Occidental of Sinaloa, hosts only 14 species (9.0%) of amphibians and reptiles of Sinaloa. Together, these two vegetation types occupy approximately 16.5% of the state surface territory (INEGI 2017). The Subtropical Mimosaceae Cacti thorn scrub vegetation type of Sinaloa hosts 49 species (31.6%) of amphibians and reptiles. This vegetation type, limited to the northwestern tip of the state, occupies < 3.2% of the state's territory; however, it houses a unique assortment of amphibians and reptiles, dominated by species typical of thornscrub (Bezy et al. 2017).

Conservation status

For amphibian and reptile species together, 12.7% are IUCN listed (i.e., Vulnerable, Near Threatened, or Endangered), 9.7% are placed in a protected category (excluding NL and Pr, this last category is equivalent to the LC category of IUCN) by SEMAR-NAT, and 34.0% are categorized as high risk by the EVS (Table 3). For amphibians,

Table 3. Summary of native species present in Sinaloa by Family, Order or Suborder, and Class. Status summary indicates the number of species found in each IUCN conservation status in the order DD, LC, VU, NT, EN, CE (see Table 1 for abbreviations; in some cases species have not been assigned a status by the IUCN and therefore these may not add up to the total number of species in a taxon). Mean EVS is the mean Environmental Vulnerability Score, scores ≥ 14 are considered high vulnerability (Wilson et al. 2013a, b) and conservation status in Mexico according to SEMARNAT (2010) in the order NL, Pr, A, P (see Table 1 for abbreviations).

Scientific name	Genera	Species	IUCN	x EVS	SEMARNAT
Class Amphibia			DD, LC, VU, NT, EN, CE		NL, Pr, A, P
Order Anura	18	37	3, 26, 2, 1, 2, 0	9. 7	30, 7, 0, 0
Bufonidae	3	9	0, 7, 0, 1, 0, 0	10.6	9, 0, 0, 0
Craugastoridae	1	4	1, 2, 1, 0, 1, 0	12.3	5, 0, 0, 0
Eleutherodactylidae	1	4	2, 1, 0, 0, 1, 0	15	2, 2, 0, 0
Hylidae	7	9	0, 8, 0, 0, 0, 0	8.6	7, 2, 0, 0
Leptodactylidae	1	1	0, 1, 0, 0, 0, 0	6	1, 0, 0, 0
Microhylidae	2	3	0, 2, 0, 0, 0, 0	6.3	2, 1, 0, 0
Phyllomedusidae	1	1	0, 1, 0, 0, 0, 0	13	1, 0, 0, 0
Ranidae	1	4	0, 3, 1, 0, 0, 0	6.5	2, 2, 0, 0
Scaphiopodidae	1	1	0, 1, 0, 0, 0, 0	3	1, 0, 0, 0
Order Caudata	1	1	0, 1, 0, 0, 0, 0	14	0, 1, 0, 0
Ambystomatidae	1	1	0, 1, 0, 0, 0, 0	14	0, 1, 0, 0
Subtotal	19	38	3, 27, 2, 1, 2, 0	9.8	30, 8, 0, 0
Class Reptilia					
Order Crocodylia	1	1	0, 0, 1, 0, 0, 0	14	0, 1, 0, 0
Crocodylidae	1	1	0, 0, 1, 0, 0, 0	14	0, 1, 0, 0
Order Squamata	56	103	7, 76, 1, 3, 0, 0	11.7	64, 29, 10, 0
Suborder Lacertilia	17	40	4, 30, 0, 1, 0, 0	12.9	27, 10, 3, 0
Anguidae	3	3	0, 2, 0, 0, 0, 0	10.3	1, 2, 0, 0
Dactyloidae	1	2	1, 1, 0, 0, 0, 0	15	1, 1, 0, 0
Eublepharidae	1	2	0, 2, 0, 0, 0, 0	14	1, 1, 0, 0
Helodermatidae	1	2	0, 1, 0, 1, 0, 0	13	0, 0, 2, 0
Iguanidae	3	4	0, 1, 0, 0, 0, 0	14.3	3, 1, 0, 0
Phrynosomatidae	5	16	0, 14, 0, 0, 0, 0	12.8	15, 0, 1, 0
Phyllodactylidae	1	3	0, 3, 0, 0, 0, 0	12.7	2, 1, 0, 0
Scincidae	1	4	3, 1, 0, 0, 0, 0	14	2, 2, 0, 0
Teiidae	1	4	0, 4, 0, 0, 0, 0	11.8	2, 2, 0, 0
Suborder Serpentes	39	63	3, 46, 1, 2, 0, 0	10.9	37, 19, 7, 0
Boidae	1	1	0, 0, 0, 0, 0, 0, 0	15	1, 0, 0, 0
Colubridae	22	37	2, 27, 0, 1, 0, 0	10.6	26, 7, 4, 0
Dipsadidae	8	12	1, 10, 0, 0, 0, 0	10.6	6, 6, 0, 0
Elapidae	3	3	0, 3, 0, 0, 0, 0	14.5	1, 1, 1, 0
Leptotyphlopidae	1	1	0, 0, 0, 0, 0, 0, 0	_	1, 0, 0, 0
Natricidae	2	3	0, 2, 0, 0, 0, 0	10	2, 0, 1, 0
Viperidae	2	6	0, 4, 1, 1, 0, 0	12.2	0, 5, 1, 0
Order Testudines	10	13	2, 2, 5, 0, 1, 1	14	3, 5, 0, 5
Cheloniidae	4	4	0, 0, 2, 0, 1, 1	-	0, 0, 0, 4
Dermochelyidae	1	1	0, 0, 1, 0, 0, 0	-	0, 0, 0, 1
Emydidae	2	3	1, 0, 1, 0, 0, 0	18.3	1, 2, 0, 0
Geoemydidae	1	1	0, 0, 0, 0, 0, 0, 0	8	1, 0, 0, 0
Kinosternidae	1	3	1, 2, 0, 0, 0, 0	11.7	0, 3, 0, 0
Testudinidae	1	1	0, 0, 1, 0, 0, 0	-	1, 0, 0, 0
Subtotal	67	117	9, 78, 7, 3, 1, 1	11.9	67, 35, 10, 5
Total	86	155	12, 105, 9, 4, 3, 1	11.4	97, 43, 10, 5

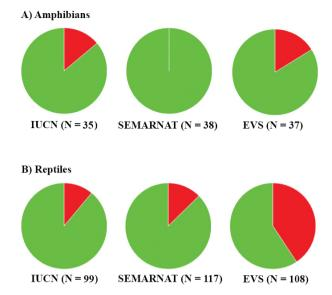


Figure 7. Proportion of **A** amphibians and **B** reptiles listed in protected categories on the IUCN Red List, SEMARNAT, and high EVS for Sinaloa. Green is proportion in Data Deficient and Least Concern (IUCN); Not Listed and Subject to Special Protection (we regarded the category of Subject to Special Protection in SEMARNAT equivalent to Least Concern in IUCN) (SEMARNAT); or low or medium EVS. Red is percentage in protected categories or high EVS. N is the number of species assessed.

14.3% are IUCN listed, none are protected by SEMARNAT, and 16.2% are at high risk according to the EVS (Table 3; Fig. 7). For reptiles, 17.2% are listed by the IUCN, 12.8% are protected by SEMARNAT, and 40.2% are at high risk according to the EVS (Table 3; Fig. 7). This summary suggests that the herpetofauna of Sinaloa has relatively few species of conservation concern at a global and national scale (IUCN and SEMARNAT lists), but there might be greater conservation concerns using the EVS which is based on information specific to Mexico and Central America and so might be more likely to reflect the conservation status and needs of the Sinaloa herpetofauna. Although the SEMARNAT list is also based on information specific to Mexico, it has not been updated since 2010, and so does not take into account the numerous recent taxonomic changes and the description of new species or more recent changes in conservation status or threats. There are several taxa that, based on their IUCN listing, SE-MARNAT category, or their EVS, are of conservation concern. Families with species of particular conservation concern include Craugastoridae, Eleutherodactylidae, Ambystomatidae, Crocodylidae, Dactyloidae, Eublepharidae, Helodermatidae, Iguanidae, Phrynosomatidae, Phyllodactylidae, Colubridae, Natricidae, Viperidae, Cheloniidae, and Dermochelyidae (Table 3). The status of a species in Sinaloa may differ (i.e., be worse or better) from the IUCN, SEMARNAT, and EVS assessments. Thus, assessments at the state level are needed to fully understand the conservation or management needs for the Sinaloan herpetofauna.

The conservation status of species found in different vegetation types in Sinaloa appear to differ (Table 1). For IUCN categories, 6.7% of the amphibian species found in the Tropical Deciduous Forest are listed in a protected category; none in the Thorn Forest of the Coastal Plains or the Subtropical Mimosaceae Cacti, 16.1% in the Oak Forest, and 33.3% in the Pine-Oak Forest. For SEMARNAT categories, no species of amphibian in Sinaloa is listed for any vegetation type (see above). For EVS, 13.3% of the amphibians in the Tropical Deciduous Forest of Sinaloa were in the high category, 5.0% in the Thorn Forest, 10.0% in the Subtropical Mimosaceae Cacti, 19.4% in the Oak Forest, and 16.7% in the Pine-oak Forest. For the IUCN listings, all five vegetation types of Sinaloa have relatively few species of reptiles in the protected categories (Tropical Deciduous Forest, 6.6%; Thorn Forest, 6.0%; Subtropical Mimosaceae Cacti, 5.1%; Oak Forest, 2.6%, and Pine-oak Forest, 0%). However, 66.7% of the reptiles in the Marine region are listed in IUCN protected categories. According to SEMARNAT, 8.8% of reptiles that inhabit the Tropical Deciduous Forest of Sinaloa, 8.3% from the Thorn Forest, 15.4% from Subtropical Mimosaceae Cacti, 10.3% from the Oak Forest, and none from the Pine-oak Forest are in protected categories. Five (83.3%) of the marine reptiles of Sinaloa are in protected SEMARNAT categories. For the Tropical Deciduous Forest of Sinaloa 38.5% of the reptile species were in the high EVS category, 38.1% in the Thorn Forest, 33.3% in the Subtropical Mimosaceae Cacti, 41.0% in the Oak Forest, and 12.5% in the Pine-oak Forest. None of the marine reptile species have been evaluated by the EVS. The marine reptiles of Sinaloa are by far the most threatened of the Sinaloa herpetofauna.

Comparison with neighboring states

Overall, Sinaloa shares the most herpetofaunal species with Sonora, with 72.4% overlap in species (Table 4). Sinaloa shares the most amphibian species with Nayarit (78.9%). Some families, including Hylidae, Leptodactylidae, Microhylidae, Scaphiopodidae, and Ambystomatidae, show complete overlap between Sinaloa and Nayarit. The higher similarity in amphibian composition between Nayarit and Sinaloa than between Sinaloa and Sonora is due to eleven species that are shared between Sinaloa and Nayarit but not Sonora. All of these species reach their northern most distribution either in Sinaloa or Durango. The five that are shared between Sinaloa and Sonora but not with Nayarit reach their southern or southwestern most distribution in Sinaloa, and one is a species likely to occur in Nayarit. The similarity between the amphibian composition of Sinaloa and Chihuahua and Durango is lower than for Sonora and Navarit (55.3% Durango, 52.6% Chihuahua). The amphibian species of Chihuahua and Durango have a number of species from the Chihuahuan Desert and the Sierra Madre Occidental, that do not occur in Sinaloa (Lemos-Espinal et al. 2017, 2019a). On the other hand, the Peninsula of Baja California has the lowest similarity with Sinaloa (18.1%), sharing only 28 species (Table 4), of which six are marine species with a wide global distribution. Eight of the other 22 species are only found in the northern

Table 4. Summary of the numbers of species shared between Sinaloa and neighboring Mexican states (not including introduced species). The percent of Sinaloa species shared by a neighboring state are given in parentheses. Total refers to the total number of species found in Sinaloa and four neighboring states (i.e., regional species pool) and the number in parentheses in this column is the percent of the regional species pool found in Sinaloa. – indicates either Sinaloa or the neighboring state has no species in the taxonomic group, or none of that specific taxon is shared between the states, thus no value for shared species is provided. Peninsula refers to herpetofauna of the states of Baja California and Baja California Sur pooled together.

Taxon	Sinaloa	Sonora	Nayarit	Chihuahua	Durango	Peninsula	Total
Class Amphibia	38	25 (65.8)	30 (78.9)	20 (52.6)	21 (55.3)	3 (7.9)	77 (49.4)
Order Anura	37	24 (64.9)	29 (78.4)	19 (51.4)	20 (54.1)	3 (8.1)	67 (55.2)
Bufonidae	9	8 (88.9)	5 (55.6)	6 (66.7)	7 (77.8)	2 (22.2)	17 (52.9)
Craugastoridae	5	2 (40)	4 (80)	1 (20)	3 (60)	-	6 (83.3)
Eleutherodactylidae	4	1 (25)	2 (50)	1 (25)	2 (50)	-	6 (66.7)
Hylidae	9	4 (44.4)	9 (100)	3 (33.3)	4 (44.4)	-	14 (64.3)
Leptodactylidae	1	1 (100)	1 (100)	-	-	-	1 (100)
Microhylidae	3	2 (66.7)	3 (100)	2 (66.7)	-	-	4 (75)
Phyllomedusidae	1	1 (100)	1 (100)	1 (100)	1 (100)	_	1 (100)
Ranidae	4	4 (100)	3 (75)	4 (100)	2 (50)	-	14 (28.6)
Scaphiopodidae	1	1 (100)	1 (100)	1 (100)	1 (100)	1 (100)	4 (25)
Order Caudata	1	1 (100)	1 (100)	1 (100)	1 (100)	-	10 (10)
Ambystomatidae	1	1 (100)	1 (100)	1 (100)	1 (100)	-	4 (25)
Plethodontidae	_	-	-	_	-	-	6 (0)
Class Reptilia	117	87 (74.4)	76 (65)	64 (54.7)	57 (48.7)	25 (21.4)	358 (32.7)
Order Crocodylia	1	1 (100)	1 (100)	-	-	-	1 (100)
Crocodylidae	1	1 (100)	1 (100)	-	-	-	1 (100)
Order Squamata	103	75 (72.8)	66 (64.1)	58 (57.3)	55 (53.4)	19 (18.4)	332 (31)
Suborder	-	-	-	-	-	-	1 (0)
Amphisbaenia							
Bipedidae	-	-	-	-	-	-	1 (0)
Suborder Lacertilia	40	27 (67.5)	20 (50)	18 (45)	21 (52.5)	7 (17.5)	177 (22.6)
Anguidae	3	1 (33.3)	2 (66.7)	2 (66.7)	3 (100)	-	11 (27.3)
Anniellidae						-	2 (0)
Corytophanidae	-	-	-	_	-	-	1 (0)
Crotaphytidae	-	-	-	-	-	-	8 (0)
Dactyloidae	2	1 (50)	1 (50)	1 (50)	1 (50)	-	2 (100)
Eublepharidae	2	2 (100)	-	-	1 (50)	1 (50)	6 (33.3)
Helodermatidae	2	2 (100)	1 (50)	1 (50)	1 (50)	-	2 (100)
Iguanidae	4	2 (50)	2 (50)	1 (25)	1 (25)	2 (50)	12 (33.3)
Phrynosomatidae	16	12 (75)	8 (50)	9 (56.3)	11 (68.8)	3 (18.8)	72 (22.2)
Phyllodactylidae	3	2 (66.7)	2 (66.7)	1 (33.3)	1 (33.3)	-	9 (33.3)
Scincidae	4	2 (50)	2 (50)	2 (50)	1 (25)	-	16 (25)
Teiidae	4	3 (75)	2 (50)	1 (25)	1 (25)	1 (25)	30 (13.3)
Xantusidae	-	-	-	-	-	-	6 (0)
Suborder Serpentes	63	48 (76.2)	46 (73.0)	41 (65.1)	34 (54.0)	12 (19.0)	154 (40.9)
Boidae	1	1 (100)	1 (100)	1 (100)	1 (100)	-	3 (33.3)
Colubridae	37	28 (75.7)	23 (62.2)	23 (62.2)	21 (56.8)	7 (18.9)	74 (50)
Dipsadidae	12	7 (58.3)	11 (91.7)	6 (50)	4 (33.3)	2 (16.7)	24 (50)

Taxon	Sinaloa	Sonora	Nayarit	Chihuahua	Durango	Peninsula	Total
Elapidae	3	3 (100)	3 (100)	2 (66.7)	-	1 (33.3)	5 (60)
Leptotyphlopidae	1	1 (100)	1 (100)	1 (100)	_	-	4 (25)
Loxocemidae	-	-	-	_	_	-	1 (0)
Natricidae	3	3 (100)	3 (100)	3 (100)	3 (100)	1 (33.3)	16 (18.8)
Viperidae	6	5 (83.3)	4 (66.7)	5 (83.3)	5 (83.3)	1 (16.7)	27 (22.2)
Order Testudines	13	11 (84.6)	9 (69.2)	5 (38.5)	2 (15.4)	6 (46.2)	25 (52)
Cheloniidae	4	4 (100)	3 (75)	_	-	4 (100)	4 (100)
Dermochelyidae	1	1 (100)	1 (100)	-	-	1(100)	1(100)
Emydidae	3	2 (66.7)	2 (66.7)	1 (33.3)	_	1 (33.3)	8 (37.5)
Geoemydidae	1	1 (100)	1 (100)	1 (100)	-	-	1 (100)
Kinosternidae	3	2 (66.7)	2 (66.7)	2 (66.7)	2 (66.7)	-	8 (37.5)
Testudinidae	1	1 (100)	-	1 (100)	-	-	3 (66.7)
Total	155	112 (72.3)	106 (68.4)	84 (54.2)	78 (50.3)	28 (18.1)	435 (35.6)

part of the Peninsula, in the state of Baja California, far away from Sinaloa, another 10 species have a wide distribution that includes practically the entire Peninsula and the northern Mexican Pacific, four species are limited to the Baja California Peninsula and the northern part of the Mexican Pacific. Although eight to thirteen million years ago most of the Baja California Peninsula was submerged beneath the Pacific Coast and located next to the northwest coast of mainland Mexico (Grismer 2002), since its separation approximately six million years ago the fauna and flora of this peninsula has evolved under conditions of isolation, giving rise to a unique and different biota than that of Sinaloa. These numbers are an indication that Sonora, Sinaloa, and Navarit are more similar due to the dominance of species distributed along the Pacific Coast, and Chihuahua and Durango are more similar in the composition of amphibians due to the dominance of species from the Chihuahuan Desert and Sierra Madre Occidental. The great similarity in the herpetofauna composition between Sinaloa and Sonora was also found by Enderson et al. (2009). Similarly, reptile composition is more similar between Sinaloa and its neighbors Sonora and Nayarit, than between neighbors Chihuahua and Durango. As with amphibians, Chihuahua and Durango have more reptile species from the Chihuahuan Desert and the Sierra Madre Occidental, and few species characteristic of the Pacific Coast. In addition, Sonora, Sinaloa, and Nayarit share a number of reptile species characteristic of the Pacific Coast. A greater similarity between Sonora, Sinaloa, and Nayarit is also expected by the presence of marine species in these three states, and an absence of those species in Chihuahua and Durango.

Acknowledgments

We thank James Rorabaugh and Thomas Van Devender for very helpful comments that greatly improved the manuscript. Support for this study was provided by Dirección General de Asuntos del Personal Académico, Programa de Apoyo a Proyectos de Investigación e Innovación Tecnológica (DGAPA-PAPIIT) through the Project IN215418. We are grate-

ful to Alejandra Núñez Merchand from the National Commission for the Understanding and Use of Biodiversity (CONABIO) for kindly creating and providing the municipality, topographic, physiographic, climate, and vegetation maps used in this publication, and to Isabel Cruz, also from CONABIO, for providing the satellite imagen of the state of Sinaloa.

References

- AmphibiaWeb (2019) AmphibiaWeb. University of California, Berkeley, CA, USA. https://amphibiaweb.org [Accessed 20 October 2019]
- Barbour T (1932) On a new *Anolis* from Western Mexico. Copeia 1932(1): 11–12. https://doi. org/10.2307/1437022
- Beltrán JA (2017) Ven crisis ambiental en Sinaloa. Periódico Noroeste. https://www.noroeste. com.mx/publicaciones/view/ven-crisis-ambiental-en-sinaloa-1072500
- Bezy RL, Rosen PC, Van Devender TR, Enderson EF (2017) Southern distributional limits of the Sonoran Desert herpetofauna along the mainland coast of northwestern Mexico. Mesoamerican Herpetology 4: 138–167.
- Boucourt MF (1874) Mission scientifique au Mexique et dans l'Amérique Centrale. Reptiles, 164. [pl. xvii. Bis. fig. 8]
- Boulenger GA (1882) Description of a new genus and species of frogs of the family Hylidae. Annals and Magazine of Natural History 5(10): 326–328. https://doi. org/10.1080/00222938209459716
- Boulenger GA (1883) Descriptions of new species of lizards and frogs collected by Herr A. Forrer in Mexico. Annals and Magazine of Natural History 5(11): 342–344. https://doi. org/10.1080/00222938309459162
- Brand DD (1936) Notes to accompany a vegetation map of northwest Mexico. University of New Mexico Bulletin 280, 4(4): 1–27.
- Bryson RW, Dixon JR, Lazcano D (2005) New species of *Lampropeltis* (Serpentes: Colubridae) from the Sierra Madre Occidental, México. Journal of Herpetology 39: 207–214. https:// doi.org/10.1670/85-04A
- Cervantes-Zamora Y, Cornejo-Olgín SL, Lucero-Márquez R, Espinoza-Rodríguez JM, Miranda-Viquez E, Pineda-Velázquez A (1990) 'Provincias Fisiográficas de México'. Extraído de Clasificación de Regiones Naturales de México II, IV.10.2. Atlas Nacional de México. Vol. II. Escala 1:4000000. Instituto de Geografía, UNAM. México.
- Cochran DM (1923) A New Lizard of the Genus *Sceloporus*. Journal of the Washington Academy of Sciences 13(9): 185–186. https://doi.org/10.5962/bhl.part.5294
- Cope ED (1875) On the Batrachia and Reptilia of Costa Rica with notes on the herpetology and ichthyology of Nicaragua and Peru. Journal of the Academy of Natural Sciences of Philadelphia N.S. (2)8: 93–183. https://doi.org/10.5962/bhl.title.5028
- Cope ED (1886) On the species of Iguaninae. Proceedings of the American Philosophical Society 23(122): 261–271.
- Dunn ER (1919) Two new crotaline snakes from western Mexico. Proceedings of the Biological Society of Washington 32: 213–216.

- Enderson EF, Van Devender TR, Bezy RL (2014) Amphibians and reptiles of Yécora, Sonora and the Madrean Tropical Zone of the Sierra Madre Occidental in northwestern Mexico. Check List 10: 913–926. https://doi.org/10.15560/10.4.913
- Enderson EF, Quijada-Mascareña A, Turner DS, Rosen PC, Bezy RL (2009) The herpetofauna of Sonora, Mexico, with comparison to adjoining states, Check List 5: 632–672. https://doi.org/10.15560/5.3.632
- Fischer JG (1879) Neue order wenig bekannte Reptilien. Verhandlungen Naturwissenschaften Verein Hamburg-Altona (new series 3) 1878: 78–103.
- Frost DR (2019) Amphibian Species of the World: an Online Reference. Version 6.0. American Museum of Natural History, New York. http://research.amnh.org/herpetology/amphibia/ index.html [Accessed on 20 October 2019]
- García E (1998) Modificaciones al sistema de clasificación climática de Köppen. Instituto de Geografía UNAM, 90 pp.
- García E, Comisión Nacional para el Conocimiento y Uso de la Biodiversidad [CONABIO] (1998) "Climas (Clasificación de Köppen, modificado por García)". Escala 1:1 000 000. México.
- García-Martínez B (2008) La Vertiente del Norte: El Noroeste. Las Regiones De México: Breviario Geográfico e Histórico, 1st ed., Colegio De México, México, 215–240. https://doi. org/10.2307/j.ctvhn0d4x.8
- Gray JE (1831) A synopsis of the species of Class Reptilia. In: Griffith E, Pidgeon E (Eds) The animal kingdom arranged in conformity with its organisation by the Baron Cuvier with additional descriptions of all the species hither named, and of many before noticed [V Whittaker, Treacher and Co., London, 481 + 110 pp. [1830]
- Günther ACLG (1882) Notice of a second species of *Triprion*. Annals and Magazine of Natural History 5(10): 279. https://doi.org/10.1080/00222938209459709
- Hardy LM, McDiarmid RW (1969) The amphibians and reptiles of Sinaloa, Mexico. University of Kansas Publications, Museum of Natural History 18(3): 39–252. https://doi.org/10.5962/bhl.part.19990
- INEGI (2009) 'Modelo digital de terreno, escala: 1:250000. Instituto Nacional de Estadística y Geografía. Aguascalientes, Aguascalientes.
- INEGI (2013) 'Conjunto de datos vectoriales de uso de suelo y vegetación escala 1:250 000, serie V (capa unión)', escala: 1:250000. edición: 2a. Instituto Nacional de Estadística y Geografía. Aguascalientes, Aguascalientes.
- INEGI (2017) Anuario estadístico y geográfico de Sinaloa 2017 / Instituto Nacional de Estadística y Geografía. México, 475 pp.
- INEGI (2018a) 'Áreas Geoestadísticas Estatales', escala: 1:250000. edición: 1. Instituto Nacional de Estadística y Geografía. Aguascalientes, México.
- INEGI (2018b) 'Áreas Geoestadísticas Municipales', escala: 1:250000. edición: 1. Instituto Nacional de Estadística y Geografía. Aguascalientes, México.
- IUCN (2019) IUCN Red List of Threatened Species, Version 2019.2. [Downloaded on 24 October 2019]
- Johnson JD, Mata-Silva V, Wilson LD (2015) A conservation reassessment of the Central American herpetofauna based on the EVS measure. Amphibian & Reptile Conservation 9: 1–94.

- Lemos-Espinal JA, Smith GR, Gadsden-Esparza H, Valdez-Lares R, Woolrich-Piña GA (2018a) Amphibians and reptiles of the state of Durango, Mexico, with comparisons with adjoining states. ZooKeys 748: 65–87. https://doi.org/10.3897/zookeys.748.22768
- Lemos-Espinal JA, Smith GR, Rorabaugh J (2019a) A conservation checklist of the amphibians and reptiles of Sonora, Mexico, with updated species lists. Zookeys 829: 131–160. https:// doi.org/10.3897/zookeys.829.32146
- Lemos Espinal JA, Smith GR, Valdez-Lares R (2019b) Amphibians and Reptiles of Durango, México. ECO-Herpetological Publishing and Distribution, Rodeo New Mexico, 414 pp.
- Lemos-Espinal JA, Smith GR, Woolrich-Piña GA, Cruz A (2017) Amphibians and reptiles of the state of Chihuahua, Mexico, with comparisons with adjoining states. ZooKeys 658: 105–130. https://doi.org/10.3897/zookeys.658.10665
- Lemos-Espinal JA, Smith HM (2007) Anfibios y Reptiles del Estado de Chihuahua, México/ Amphibians and Reptiles of the State of Chihuahua, Mexico. CONABIO, México, 628 pp.
- Manzano-Sarabia M, Millan-Aguilar O, Flores-Cardenas F, Rodríguez-Arredondo L, Grano-Maldonado MI, Nieves-Soto M (2018) Current status of mangrove wetlands in Sinaloa:
 A biological corridor along the eastern margin of the Gulf of California. In: Makowski C, Finkl CW (Eds) Threats to Mangrove Forests: Hazards, Vulnerability, and Management. Coastal Research Library, Mexico, 77–87. https://doi.org/10.1007/978-3-319-73016-5_4
- Martin PS, Yetman DA, Fishbein M, Jenkins P, Van Devender TR, Wilson RK (1998) Gentry's Rio Mayo Plants: The Tropical Deciduous Forest and Environs of Northwest Mexico. University of Arizona Press, Tucson, 558 pp.
- Mejia-Radillo RY, Zavala-Norzagaray AA, Chavez-Medina A, Aguirre AA, Escobedo-Bonilla CM (2019) Presence of chelonid herpesvirus 5 (ChHV5) in sea turtles in northern Sinaloa, Mexico. Disease of Aquatic Organisms 132: 99–108. https://doi.org/10.3354/dao03313
- Muñoz Sevilla NP, Villanueva-Fonseca BP, Gougora-Gomez AM, García-Ulloa M, Domínguez-Orozco AL, Ortega-Izaguirre R, Campos Villegas LE (2017) Heavy metal concentrations in diploid and triploid oysters (*Crassastrea gigas*) from three farms on the north-central coast of Sinaloa, Mexico. Environmental Monitoring and Assessment 189(11): 536. https://doi.org/10.1007/s10661-017-6223-9
- Quinones PH, Unland H, Ojeda W, Sifuentes E (1999) Transfer of irrigation scheduling technology in Mexico. Agricultural Water Management 40: 333–339. https://doi.org/10.1016/ S0378-3774(99)00007-4
- Raxworthy CJ, Ananjeva N, Orlov NC (2012) Complete species inventories. In: McDiarmid RW, Foster MS, Guyer C, Gibbons JW, Chernoff N (Eds) Reptile Biodiversity: Standard Methods for Inventory and Monitoring. University of California Press, Berkeley, 209–215.
- Rorabaugh JC, Lemos-Espinal JA (2016) A Field Guide to the Amphibians and Reptiles of Sonora, Mexico. ECO Herpetological Publishing and Distribution, Rodeo, New Mexico.
- Ruíz-Guerrero M, Van Devender TR, Reina-Guerrero AL, Mejía-Mora P, van der Heiden AM (2015) A preliminary checklist of the vascular plant flora of La Guásima, southern Sinaloa, northwestern Mexico. Phytoneuron 63: 1–25.
- Ruíz-Luna A, Berlanga-Robles CA (1999) Modifications in coverage patterns and land use around th Huizache-Caimanero lagoon system, Sinaloa, Mexico: A multi-temporal anal-

ysis using Landsat images. Estuarine Coastal an dShelf Science 49: 37–44. https://doi. org/10.1006/ecss.1999.0489

- Saucedo B, Serrano JM, Jacinto-Maldonado M, Leuven RSEW, Rocha García AA, Méndez Bernal A, Gröne A, van Beurden SJ, Escobedo-Bonilla CM (2019) Pathogen risk analysis for wild amphibian populations folowing the first report of a ranavirus outbreak in farmed American Bullfrogs (*Lithobates catesbeianus*) from northern Mexico. Viruses 11: 26. https://doi.org/10.3390/v11010026
- SEMARNAT [Secretaría de Medio Ambiente y Recursos Naturales] (2010) Norma Oficial Mexicana NOM-059-Ecol-2010. Protección ambiental-Especies nativas de México de flora y fauna silvestres-Categorías de riesgo y especificaciones para su inclusión, exclusión o cambio-Lista de especies en riesgo. Diario oficial (Segunda Sección, 30-dic), 77 pp. www. profepa.gob.mx/innovaportal/file/435/1/NOM_059_SEMARNAT_2010.pdf
- Serrano JM, Berlanga-Robles CA, Ruiz-Luna A (2014) High amphibian diversity related to unexpected values in a biogeographic transitional area in north-western Mexico. Contributions to Zoology 83: 151–166. https://doi.org/10.1163/18759866-08302005
- Shreve F (1937) Lowland vegetation of Sinaloa. Bulletin of the Torey Botanical Club, 64: 605–613. https://doi.org/10.2307/2481132
- Smith HM (1941) A review of the subspecies of the indigo snake (*Drymarchon corais*). Journal of the Washington Academy of Sciences. 31: 466–481.
- Smith HM, VanGelder RG (1955) New and noteworthy amphibians and reptiles from Sinaloa and Puebla, Mexico. Herpetologica 11:145–149.
- Stejneger LH (1893) Annotated list of the reptiles and batrachians collected by the Death Valley Expedition in 1891, with descriptions of new species. North American Fauna, No. 7: 159–228 + 14 plates + 4 maps. https://doi.org/10.3996/nafa.7.0002
- Taylor EH (1938 "1936") Notes on the herpetological fauna of the Mexican state of Sinaloa. University of Kansas Science Bulletin 24: 505–537.
- Taylor EH (1940 "1939") Herpetological miscellany No. I. University of Kansas Science Bulletin 26: 489–571.
- Taylor EH (1943) Herpetological novelties from Mexico. University of Kansas Science Bulletin 29: 343–361.
- Torres-Sombra J, García-Salazar JA, García-Mata R, Matus-Gardea J, González-Estrada E, Pérez-Zamorano A (2013) Response of the water demand to changes in the price: A study by type of consumer in northern of Sinaloa, Mexico. Agrociencia 47: 293–307.
- Van Denburgh J (1897) Reptiles from Sonora, Sinaloa and Jalisco, Mexico, with a Description of a New Species of *Sceloporus*. Proceedings of the Academy of Natural Sciences of Philadelphia 49: 460–464.
- Van Devender TR, Yanes-Arvayo G, Reina-Guerrero AL, Vaenzuela-Yánez M, Montañez-Armenta MP, Silva-Kurumiya H (2013) Comparison of the tropical floras of the Sierra la Madera and the Sierra Madre Occidental, Sonora. In: Gottfried GJ, Ffolliott PF, Gebow BS, Eskew LG, Collins LC (compilers) Merging Science and Management of the Madrean Archipelago III and 7th Conference on Research and Resource Management in the Southwestern Deserts. 1–5 May 2012, Tucson, Arizona. Proceedings RMRS-P-67. Fort Collins,

CO; US Department of Agriculture, Forest Service, Rocky Mountain Research Station Mexico, 240–242.

- Uetz P, Hošek J (2019) The Reptile Database. http://www.reptile-database.org [accessed 24 October 2019]
- Wiegmann AFA (1834) Herpetologia Mexicana, seu descriptio amphibiorum novae hispaniae, quae itineribus comitis de Sack, Ferdinandi Deppe et Chr. Guil. Schiede im Museum Zoologicum Berolinense Pervenerunt. Pars prima, saurorum species. Berlin, Lüderitz, iv + 54 pp. https://doi.org/10.5962/bhl.title.119131
- Wilson LD, Johnson JD, Mata-Silva V (2013a) A conservation reassessment of the amphibians of Mexico based on the EVS measure. Amphibian & Reptile Conservation 7(1): 97–127.
- Wilson LD, Mata-Silva V, Johnson JD (2013b) A conservation reassessment of the reptiles of Mexico based on the EVS measure. Amphibian & Reptile Conservation 7(1): 1–47.
- Woolrich-Piña GA, Ponce Campos P, Loc-Barragán J, Ramírez-Silva JP, Mata-Silva V, Johnson JD, García- Padilla E, Wilson LD (2016) The herpetofauna of Nayarit, Mexico: composition, distribution, and conservation. Mesoamerican Herpetology 3: 376–448.

Appendix I

Museum collections included in the VertNet.org database records of Sinaloa amphibians and reptiles that house specimens of the first record of a species in Sinaloa.

AMNH	Collection of Herpetology, Herpetology Department, American Muse- um of Natural History
ANSP	Academy of Natural Sciences of Philadelphia. ANSP Herpetology
CAS	Collection of Herpetology, Herpetology Department, California Acad- emy of Sciences
CMNH	Collection of Herpetology, Amphibian and Reptile Section, Carnegie
	Museum of Natural History, Pittsburgh
FMNH	Division of Amphibians and Reptiles, Field Museum of Natural History
FSM-UF	Collection of Herpetology, Florida State Museum, University of Florida
LACM	Collection of Herpetology, Herpetology Section, Natural History Mu-
	seum of Los Angeles County
MCZ	Collection of Herpetology, Museum of Comparative Zoology, Harvard
	University Cambridge
MNHUK	Museum of Natural History, Division of Herpetology, University of Kansas
MSUM	Michigan State University Museum. MSUM Ichthyology and Herpetol- ogy Collections
SDNHM	Collection of Herpetology, Herpetology Department, San Diego Natural
	History Museum
TCWC	Collection of Herpetology, Texas Cooperative Wildlife Collection, Texas
	A&M University

TNHC	Collection of Herpetology, Texas Natural History Collection, University of Texas Austin
UAZ	Amphibians and Reptiles Collections, University of Arizona
UCM	Collection of Herpetology, University of Colorado Museum
UMNH	Natural History Museum of Utah. UMNH Reptiles and Amphibians
	Collection
UMMZ	Collection of Herpetology, Museum of Zoology, University of Michigan
	Ann Arbor
USNM	Collection of Herpetology, Department of Vertebrate Zoology, National
	Museum of Natural History, Smithsonian Institution
UTAMM	Merriam Museum, University of Texas Arlington
UTEP	Collection of Herpetology, Laboratory of Environmental Biology, Bio-
	logical Science Department, University of Texas – El Paso